1(2) DATA SHEET



Fire Patrol Unit

Part no. 5200283-00A

System: CS3000, CS4000, TERRA FIRE

General Description

The FP10 is a fire patrol unit for fire alarm systems. This loop unit is designed for use in dry spaces.

FP10 is based on magnetism and the Hall effect. This makes the design very robust. Holding the VN01 key to the front of the unit activates it.

The active status is indicated with an LED on the front of the fire patrol unit.

The loop address of the FP10 is set by a DIP-switch.

Data

Loop nominal voltage35 VDCLoop working voltage22 – 38 VDCLoop working current0.2 mAIngress protectionIP22

Relative Humidity At low temperature 95%

At high temperature 93% ± 3%

Ambient temperature -40°C to +70°C

Cable terminals2.5 mm²MaterialPC/ABSColourNCS-0502YWeight100 g

(€₁₂

2531-CPR-232,1738 DOP no. 6301906

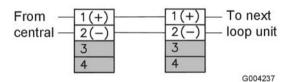
FP10 as a Replacement Unit

Table 1. FP10 replaces the following discontinued products

Part no.	Product	Note	SW2 DIP4
046445	VE01 Fire patrol unit		ON
046450	VE-2 Fire patrol unit	*	ON

^{*} Magnetic VN01 key needs to be added to the supply of the first replacement unit.

Connection Example



Certified according to

DATA SHEET 2(2)

DIP-Switches

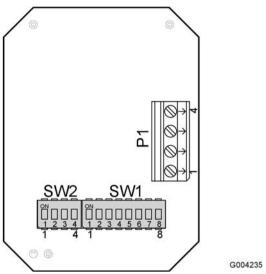


Figure 1. Location of DIP-switches and connections on the PCB

The following functions are set by the DIP-switches. (Use a pointed tool of suitable size.)

Address switch SW1

The loop address of the unit is set by DIP-switch SW1.

Function switch SW2

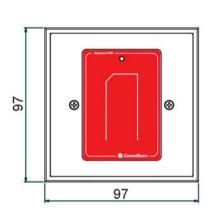
DIP 1, DIP 2 and DIP 3 are not used.



CAUTION!

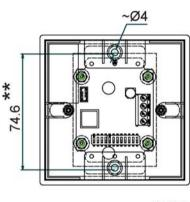
SW2 DIP 4 must always be ON!

Dimensions (mm)



- * Seat of wall mounting screw
- ** Wall mounting holes





G004230